

Item: <u>AS: I-2</u>

#### COMMITTEE ON ACADEMIC AND STUDENT AFFAIRS

Wednesday, November 16, 2016

SUBJECT: REPORT ON RESEARCH

#### PROPOSED COMMITTEE ACTION

No action is necessary. This item is only informational.

#### **BACKGROUND INFORMATION**

Dr. Daniel Flynn, Vice President for Research, will give a general update on the Division of Research.

#### IMPLEMENTATION PLAN/DATE

N/A

FISCAL IMPLICATIONS

N/A

**Supporting Documentation:** PowerPoint Presentation

**Presented by:** Dr. Daniel Flynn, VP for Research **Phone:** 561-297-0268



### 2016 REPORT ON RESEARCH

Presented by

Dr. Daniel Flynn, Vice President for Research

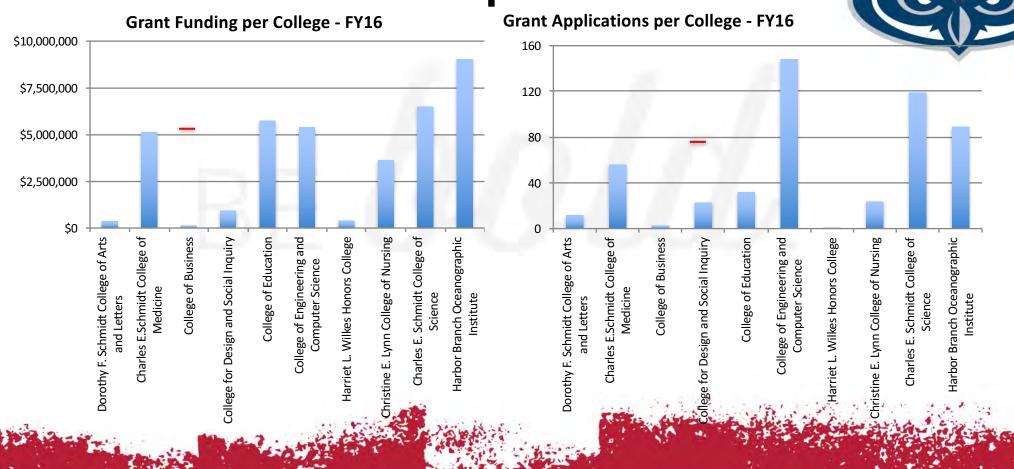
FAU Board of Trustees - Committee on Academic and Student Affairs

November 16, 2016

# Funding and Applications by College

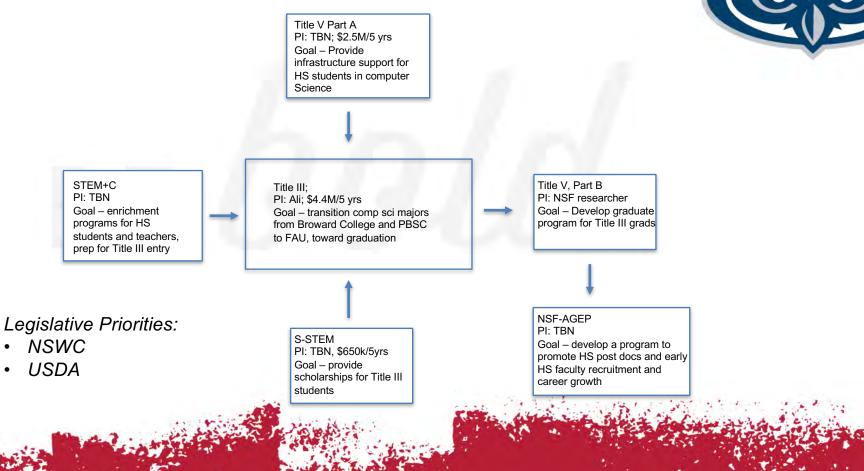
	FY13		FY14		FY15		FY16	3	
College	\$	#	\$	#	\$	#	\$	, #	FY17
Dorothy F. Schmidt College of Arts and Letters	\$181,820	4	\$297,898	4	\$9,836	3	\$388,936	12	
Charles E.Schmidt College of Medicine	\$4,333,729	45	\$3,412,835	35	\$1,254,910	43	\$5,133,601	56	
college of Business	\$20,000	1	\$20,000	1	\$20,000	1	\$155,000	3	
college for Design and Social Inquiry	\$554,233	13	\$39,278	10	\$246,198	13	\$940,889	23	
college of Education	\$3,225,297	37	\$4,579,474	37	\$6,035,939	35	\$5,730,888	32	
College of Engineering and Computer Science	\$3,572,688	80	\$3,612,791	75	\$4,294,516	101	\$5,394,070	148	
arriet L. Wilkes Honors College	\$160,391	1	\$760,475	6	\$260,723	3	\$414,230	1	
hristine E. Lynn College of Nursing	\$2,150,500	23	\$2,571,395	17	\$2,031,596	18	\$3,632,006	24	
harles E. Schmidt College of Science	\$4,427,099	109	\$5,839,184	119	\$3,937,764	125	\$6,502,178	119	
arbor Branch Oceanographic Institute	\$5,779,528	54	\$5,542,226	57	\$8,915,405	97	\$9,035,015	89	
ther	\$8,880,100	18	\$6,614,914	18	\$8,161,063	22	\$4,495,985	34	\$53,000,000 600
otal	\$33,285,385	385	\$33,290,470	379	\$35,167,950	461	\$41,822,798	541	
FAU Grant App	lications					U Gra	nt Fundir	ng	\$ <b>60</b>
750			600	\$6	0				
600		41		\$4	ı			42	
	461				33	33	35		
450 385 379				Willions \$					
				<b>.</b>	30				
300				≅					
				\$1	5				
150				γ.	.5				
									FY18
0 + 5/12	EV4E 5V	/16	EV24.7	Ş	50 +		1. 1. 1	2	and a sector of the second second
FY13 FY14	FY15 FY	ΙΤρ			FY13	FY14	FY15	FY1	6 FY17
• D			Sar Zining	MAN.	,E	2 4			是一个一个一个一个一个一个一个一个一个一个一个一个一个一个一个一个一个一个一个
Market Committee of the	And to let		7- 300	1	The same of		1,5		<b>副都是是我们的国际的一个人的人的人的</b>

## **Graphics**



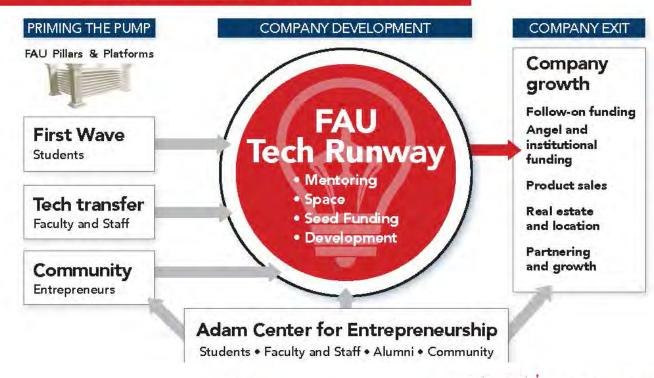
#### HSI Strategy – creating a computer science program to serve Hispanic Students





## **Entrepreneurship Platform**







# **Tech Runway Progress**

FAU TECH RUNWAY COMPANY SUCCESS (OCT '14 - OCT '16)					
CUMULATIVE RESULTS	As of Jan '16	As of Oct '16	Resident Companies FY16	Resident Companies FY17	
Total Number of Companies	14	26	SoFla Sunwear	Aquaco Farms	
			TiloTag	Squeeze	
FAU/State Funds Invested	\$2,437,000	\$3,023,725	BedaBox	Symptify	
External Capital Investments	\$6,098,342	\$17,976,100	Design Comfort Shoes	Rotation Manager	
Sales/Service Revenue Generated	\$3,166,742	\$5,868,300	JJ Balmer	MagiGear, Inc.	
Total Revenue	\$9,265,084	\$23,844,400	Modulux Lighting	Meti Co.	
ROI = (Sales/Service+Investments)/(FAU/State investment)	3.8-FOLD	7.9-FOLD	SQUEEZE	Bionic Glove Project	
			How I Compare	Mind & Melody, Inc.	
Total Full Time Jobs Created	73	239	Stand 4	Neuro Pharmalogics	
Average Annual Salary	\$75,000	\$45,222	Group Care	Let It Rot	
FAU Students and Interns	60	105	Candidate.Guru	TiloTag	
Intellectual Property	6	34	Honorlock, LLC	Invoice Syndicate	
Corporate Partnerships	0	145	Tone-y-Bands	KISScientific Instruments	
·			Honorlock, LLC	Faceplay	
			Child Rescue Coalition	Power Calc	
				Child Rescue Coalition	
Predicted ROI on \$1M State of FL investment	\$3,800,000	\$7,900,000		SoFla	



# Tech Transfer and FAU WAVE

	FY13	FY14	FY15	FY16	FY17-Estimate
Technology Transfer	2012-13	2013-14	2014-15	2015-2016	2016-2017
Invention Disclosure	15	13	14	18	20
Prov Filed	2	1	14	5	10
Patent Awarded	4	7	11	2	5
New Start up Co	1	1	1	3	5
License Agreements	6	17	4	4	4
Licensing Income	130,272	277,492	152,909	150,716	200,000

FAU WAVE	FY16	FY17
Participants		
# Student Teams Applied	20	33
# Student Teams Accepted	20	25
Attrition	1	
# Student Team Projects Completed	19	
# Faculty Mentors		23